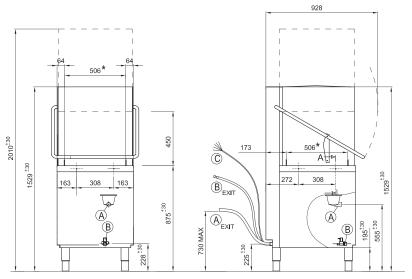
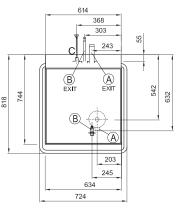


RBW50H PASS THROUGH BOTTLE WASHER

The RBW50H is perfect for small to medium sized operations washing bottles with an opening of 10mm upwards. The cycle time ranges from 120 to 180 seconds. The design of this range uses specially made manifolds to ensure the inside of the bottle is thoroughly cleaned.





*For bench work requirements, please refer to the next page.

Standard Features

- 3 cycles (wash only, rinse only, wash & rinse)
- Built-in detergent & rinse aid dispenser
- Standard rack fits 25 bottles of any shape up to 95mm diameter
- Thermostop system ensures 100% sanitisation
- Drain pump to allow for easy connection to drain
- Heavy duty, commercial grade construction
- Designed & manufactured in Australia

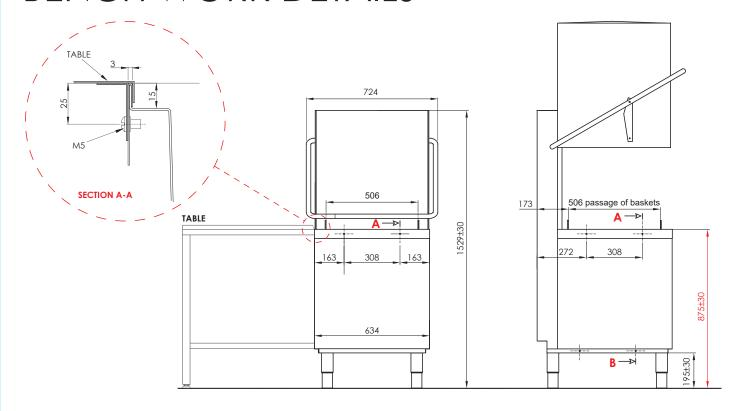


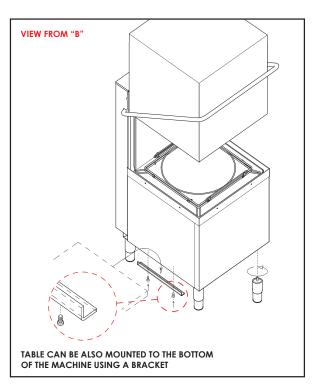


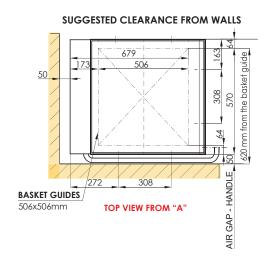
415V Power supply Total power 7.1KW Total current 16 Amp Wash tank capacity 15 ltrs Water consumption (wash & rinse cycle) 15 Itrs 75°C Rinsing temp (approx) 500mm x 500mm Rack size Tallest washable item 42 cm Weight (empty) 92 kg 3/4" hose Water connection (Hot*) *Connect to hot water for optimum performance



BENCH WORK DETAILS







Note: Dimensions shown are a guide only. Benching design/measurements may vary depending on individual site requirements. Rhima suggests final bench design is done with washer in place.